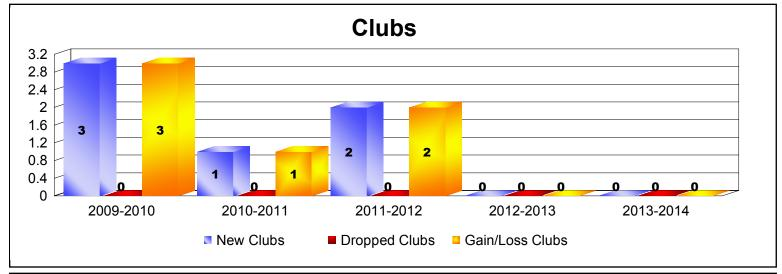
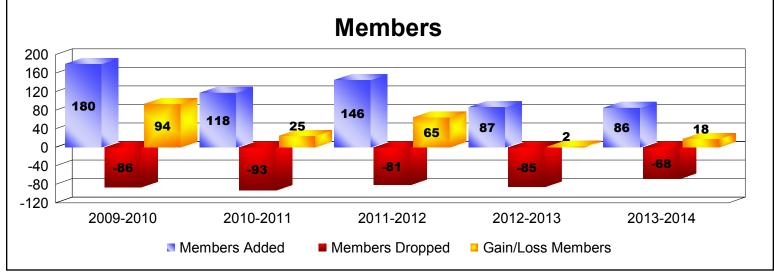
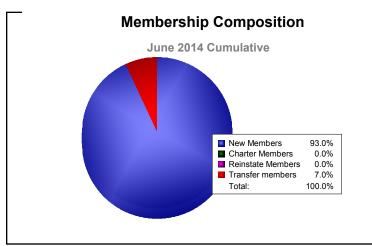
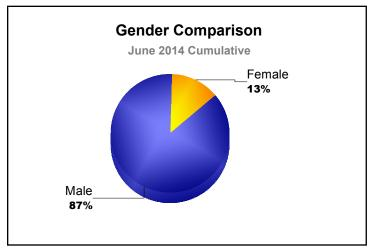
District 111BN As of June 2014 Cumulative

Year	New Clubs	Dropped Clubs	Gain/ Loss Clubs	New Members	Charter Members	Reinstate Members	Transfer Members	Total Member Added	Total Members Dropped	Gain/ Loss Members
2009-2010	3	0	3	105	71	1	3	180	-86	94
2010-2011	1	0	1	80	26	4	8	118	-93	25
2011-2012	2	0	2	83	53	1	9	146	-81	65
2012-2013	0	0	0	83	0	0	4	87	-85	2
2013-2014	0	0	0	80	0	0	6	86	-68	18
Average	1	0	1	86	30	1	6	123	-83	41









MBR0065 Page 1 of 1 9/2/2014 12:31:00PM